



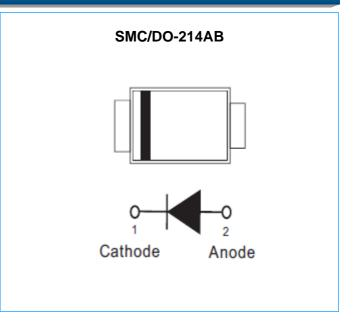
SS810C 100 V 8A SMC/DO-214AB

Features

- Plastic package has Underwriters Laboratory
 Flammability Classification 94V-0.
- **u** For surface mounted applications in order to optimize board space.
- u Low power loss, high efficiency.
- u High surge capacity.
- u Lead free in compliance with EU RoHS 2.0.
- u Green molding compound as per IEC 61249 standard.

Mechanical Date

- u Case: JEDEC DO-214AB molded plastic.
- Terminals: Solder plated, solderable per MIL-STD-750, Method 2026.
- u Polarity: Color band denotes cathode end.
- u Standard packaging: 16mm tape (EIA-481).
- Weight: 0.0082 ounces, 0.2325 grams.



Maximum Ratings and Electrical Characteristics (T_A=25℃ unless otherwise noted)

Ratings at 25°C ambient temperature unless otherwise specified. Resistive or inductive load.

Parameter		Symbol	SS810C	Unit
Maximum Recurrent Peak Reverse Voltage		V_{RRM}	100	٧
Maximum RMS Voltage		V _{RMS}	70	>
Maximum DC Blocking Voltage		V_{DC}	100	>
Maximum Average Forward Current		I _{F(AV)}	8	Α
Peak Forward Surge Current : 8.3ms Single Half Sinewave Superimposed on Rated Load		I _{FSM}	150	А
Maximum Forward Voltage at 8A		V _F	0.8	V
Maximum DC Reverse Current at Rated DC Blocking Voltage		I _R	50	μΑ
Typical Thermal Resistance	lote 1) lote 2)	Rejl Reja	15 110	°C/W
Operating Junction and Storage Temperature Range		T _J ,T _{STG}	-55 to +150	$^{\circ}$

1/4

Notes: 1. Mounted on a FR4 PCB, single-sided copper, with 100cm² copper pad area.

2. Mounted on a FR4 PCB, single-sided copper, mini pad.





SS810C 100 V 8A SMC/DO-214AB

Typical Characteristic Curves

Fig1. Forward Current Derating Curve

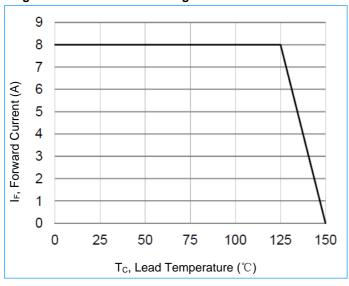


Fig2. Typical Junction Capacitance

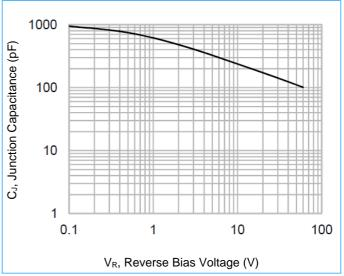


Fig3. Typical Reverse Characteristics

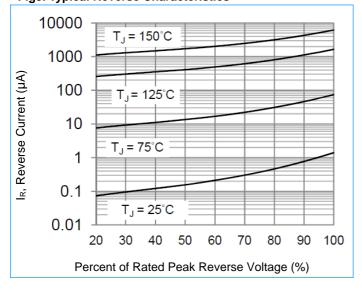
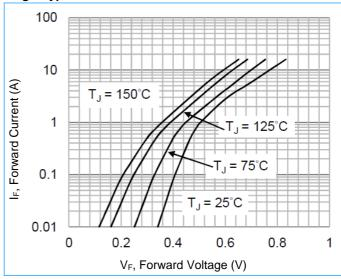


Fig4. Typical Forward Characteristics



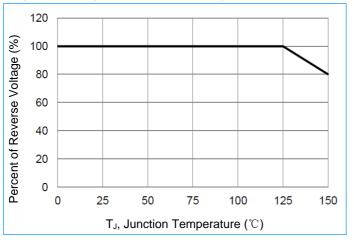




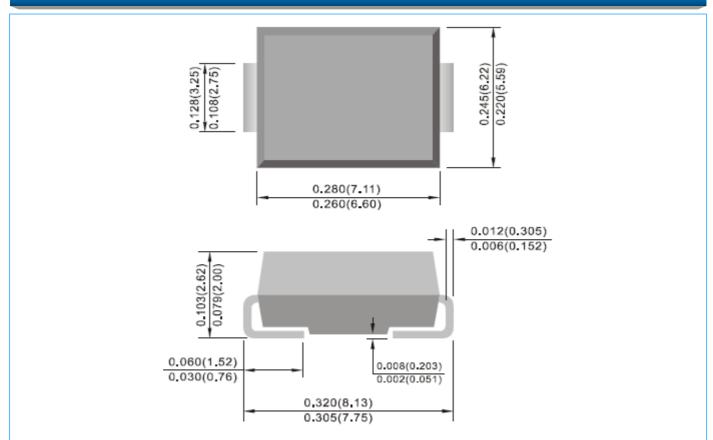
SS810C 100 V 8A SMC/DO-214AB

Typical Characteristic Curves (Continue)

Fig5. Operating Temperature Derating Curve



SMC/DO-214AB Package Outline (Unit: inch(mm))

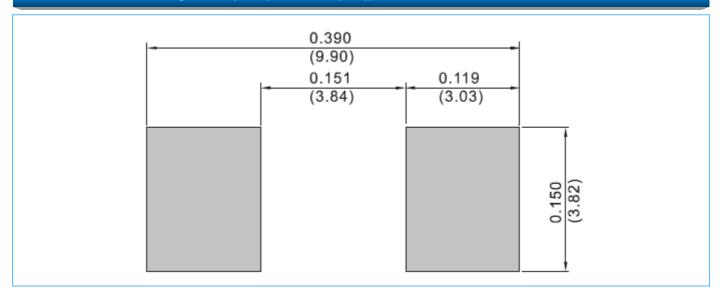






SS810C 100 V 8A SMC/DO-214AB

SMC/DO-214AB Mounting Pad Layout (Unit: inch(mm))



Packaging Information

Part Number	Component Package	Quantity	Packaging Option
SS810C	SMC/DO-214AB	3000 PCS	per 13" plastic Reel
		800 PCS	per 7" plastic Reel