



Radial Lead Resettable Polymer PTCs


SC16-400SZ0D

Features

- ◆ RoHS Compliant and Halogen-Free
- Radial leaded Devices
- Cured,flame retardant epoxy polymer insulating material meets UL94V-0 requirements
- ◆ Operation Current: 4.00A, Maximum Voltage: 16Vdc, Operating Temperature: -40°C to +85°C

Applications

- Computers and peripherals
- ♦ Power ports
- General electronics



Electrical Parameters

	Part Number	I _{hold} (A)	I trip (A)	V _{max} (Vdc)	I _{max} (A)	P _{dtyp} (W)	Maximum Time To Trip		Resistance		
							Current (A)	Time (S)	R _{min} (mΩ)	R_{max} (m Ω)	R1 _{max} (mΩ)
S	C16-400SZ0D	4.00	8.0	16	40	2.4	20	3.5	21	40	80

I hold= Hold current: maximum current at which the device will not trip at 25°C still air.

P_{dtyp.}= Typical power dissipation: typical amount of power dissipated by the device when in state air environment.

R $_{min}$ = Minimum device resistance at 25 $^{\circ}$ C prior to tripping.

R _{max}= Maximum device resistance at 25 ℃ prior to tripping.

R1_{max}= Maximum resistance of device at 25 ℃ measured one hour after tripping.

Caution: Operation beyond the specified rating may result in damage and possible arcing and flame.

Thermal Derating Chart - I hold (A)

	Maximum Ambient Operation Temperature									
Part Number	-40 ℃	-20 ℃	0℃	23 ℃	30℃	40 ℃	50℃	60℃	70 ℃	85℃
	Percentage Reduction									
SC16-400SZ0D	145%	130%	120%	100%	95%	88%	80%	71%	66%	56%

V _{max}= Maximum voltage device can withstand without damage at rated current.

I max = Maximum fault current device can withstand without damage at rated voltage.

T trip=Maximum time to trip(s) at assigned current.

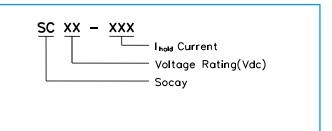




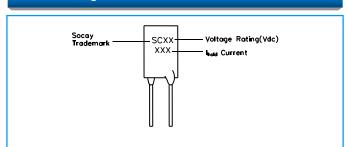
Radial Lead Resettable Polymer PTCs

SC16-400SZ0D

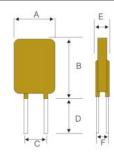
Part Numbering



Part Marking



Dimensions



Part Number		Lead Material					
Part Number	A (Max)	B (Max)	C (Typ)	D (Min)	E(Max)	F(Typ)	Tinned Metal (mm)
SC16-400SZ0D	8.9	12.8	5.1	7.6	3.0	1.2	20 AWG/Ф0.8

Packing Quantity

Part Number	Quantity			
SC16-400SZ0D	1000 PCS/Bag			