



Radial Lead Resettable Polymer PTCs


SC16-700SZ0D

Features

- RoHS Compliant and Halogen-Free
- Radial leaded Devices
- Cured,flame retardant epoxy polymer insulating material meets UL94V-0 requirements
- ◆ Operation Current: 7.00A, Maximum Voltage: 16Vdc, Operating Temperature: -40°C to +85°C

Applications

- Computers and peripherals
- Power ports
- General electronics



Electrical Parameters

Part Number	1 (4)	I (A)	V _{max}	I _{max} P _{dtyp}	Maximum Time To Trip		Resistance			
Part Number	I hold (A)	I _{trip} (A)	(Vdc)	(A)	(W)	Current (A)	Time (S)		R_{max} (m Ω)	$R1_{max}$ (m Ω)
SC16-700SZ0D	7.00	14.0	16	40	3.0	35.0	8	8	15	22

I hold= Hold current: maximum current at which the device will not trip at 25°C still air.

P_{dtyp} = Typical power dissipation: typical amount of power dissipated by the device when in state air environment.

R _{min}= Minimum device resistance at 25°C prior to tripping.

R _{max}= Maximum device resistance at 25°C prior to tripping.

R1_{max}= Maximum resistance of device at 25° C measured one hour after tripping.

Caution: Operation beyond the specified rating may result in damage and possible arcing and flame.

Thermal Derating Chart - I hold (A)

	Maximum Ambient Operation Temperature									
Part Number	-40 ℃	-20 ℃	0℃	23℃	30℃	40 ℃	50℃	60℃	70 ℃	85 ℃
	Percentage Reduction									
SC16-700SZ0D	145%	130%	120%	100%	95%	88%	80%	71%	66%	56%

V _{max}= Maximum voltage device can withstand without damage at rated current.

I max= Maximum fault current device can withstand without damage at rated voltage.

T trip=Maximum time to trip(s) at assigned current.



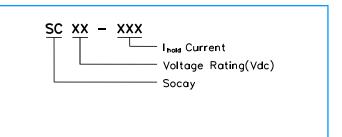


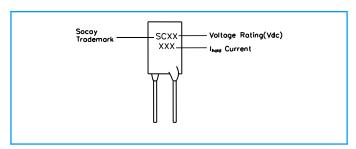
Radial Lead Resettable Polymer PTCs

SC16-700SZ0D

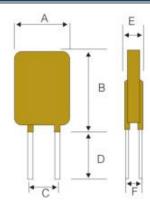
Part Numbering

Part Marking





Dimensions



Part Number		Lead Material					
Part Nulliber	A (Max)	B (Max)	C (Typ)	D (Min)	E(Max)	F(Typ)	Tinned Metal (mm)
SC16-700SZ0D	11.2	19.7	5.1	7.6	3.0	1.2	20 AWG/Ф0.8

Packing Quantity

Part Number	Quantity		
SC16-700SZ0D	500 PCS/Bag		

2/2